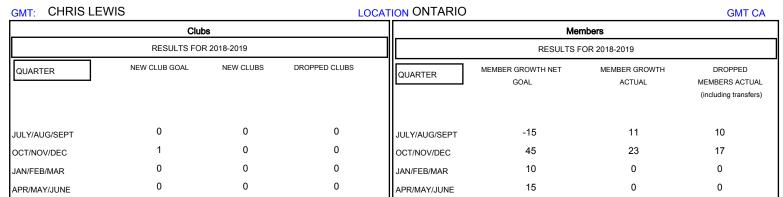
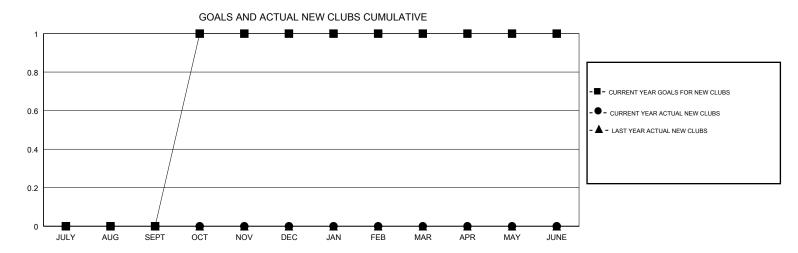


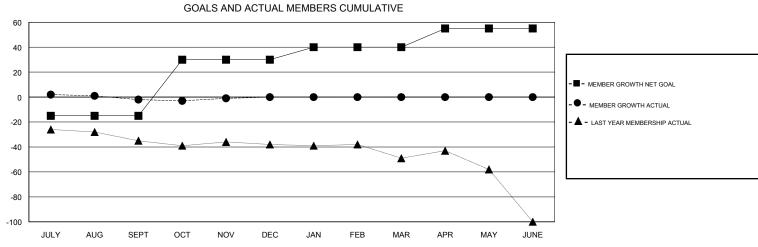
MONTHLY MEMBERSHIP PROGRESS REPORT

District A 9

Results as of: 12/31/2018







DROPPED CLUBS: 0		13 CLUBS OF 44 ADDED 1 OR MORE NEW MEMBERS	GENDER DISTRIBUTION MALE 850 (73.47%) FEMALE 307 (26.53%)	
DROPPED MEMBERS			Women Percentage Fiscal Year Goal: 25%	
DECEASED	4	CLICK HERE FOR CUMULATIVE MEMBERSHIP DATA	TOTAL FAMILY UNIT MEMBERS	231
CLUB CANCELLED	0		FAMILY MEMBERS PAYING HALF	118
OTHER	23		DUES	110
TOTAL	27			